

ROBOTICS **Product manual, spare parts** IRB 4600



Trace back information: Workspace 24A version a8 Checked in 2024-02-26 Skribenta version 5.5.019

Product manual, spare parts

IRB 4600 - 60/2.05 IRB 4600 - 45/2.05 IRB 4600 - 40/2.55 IRB 4600 - 20/2.50

IRC5, OmniCore

Document ID: 3HAC049108-001 Revision: Q

© Copyright 2014 -2024 ABB. All rights reserved. Specifications subject to change without notice.

The information in this manual is subject to change without notice and should not be construed as a commitment by ABB. ABB assumes no responsibility for any errors that may appear in this manual.

Except as may be expressly stated anywhere in this manual, nothing herein shall be construed as any kind of guarantee or warranty by ABB for losses, damage to persons or property, fitness for a specific purpose or the like.

In no event shall ABB be liable for incidental or consequential damages arising from use of this manual and products described herein.

This manual and parts thereof must not be reproduced or copied without ABB's written permission.

Keep for future reference.

Additional copies of this manual may be obtained from ABB.

Original instructions.

© Copyright 2014 -2024 ABB. All rights reserved. Specifications subject to change without notice.

Table of contents

	Overview of this manual	7
	Product documentation	10
1	Base cover assembly	13
2	Base and frame unit	15
3	Lower arm and frame	19
4	Upper arm IRB 4600-60/2.05, -40/2.05-40/2.55, -20/2.50	21
5	Wrist unit (60 kg/45 kg/20 kg)	29
6	Electrical connections	33
7	Gearboxes	39
8	Motors	43
9	Calibration items	47
10	Protection plugs	49
11	Labels	51
12	Options	53
13	Rebuilding parts	55

This page is intentionally left blank

Overview of this manual

About this manu	lal	
	This manual contains spare parts	for:
	IRB 4600 and all its variants	
Usage		
	This manual shall be used as a co during:	mplement to the product manual for IRB 4600
	 maintenance work 	
	repair work.	
Who should read	d this manual?	
	This manual is intended for:	
	 maintenance personnel 	
	repair personnel.	
Prerequisites		
	Maintenance/repair/installation pe	rsonnel working with an ABB Robot must:
	 be trained by ABB and have electrical installation/repair/ 	the required knowledge of mechanical and maintenance work.
Organization of	chapters	
	The manual is organized in the fol	lowing chapters:
	Chapter	Contents
	1 Rebuilding robot	Information of rebuilding parts, required when rebuilding the robot to another version.
	2 Spare parts and exploded view	Complete spare part list and complete list of robo components shown in exploded views.

References

Reference	Document ID
Product manual - IRB 4600	3HAC033453-001
Product manual - IRB 4600 Foundry Prime	3HAC040585-001
Circuit diagram - IRB 4600	3HAC029038-003

Revisions

Revision	Description
-	First edition

Revision	Description
A	 The following updates have been made in this revision: Spare part number changed for the protection cover 3HAC13416-1, new number is 3HAC049770-001, see Spare parts, base cover assembly on page 13
	 Motor Type D on axes 4, 5 and 6 added as new spare part. (Note that the motor is not compatible with other types. Also that Type D is not compatible with Foundry Prime)
	Spare parts with color Graphite White are added to the spare part lists
В	 The following updates have been made in this revision: Spare part number for Motor (Graphite White) axis 4, other design than type C and D deleted.
	New Spare part numbers for "Connection boxes FS130/FS180". See Other parts on page 33.
	 Spare part numbers added for motors axis 1 and axis 2 Foundry Prime. Spare part numbers added for gear boxes axis 1, axis 2 and axis 3 Foundry Prime.
	Spare part numbers added for gearboxes axis 2.
	 Spare part number for Lower arm IRB 4600-40/2.55, -20/2.50 (Graphite White) changed to 3HAC042883-008.
	Spare parts for option Force sensor package is deleted from this manual. Information could be found in "Product manual - Integrated Force Control".
	Generally modified due to update of BOL.
С	Published in release R16.2. The following updates are done in this revision: • Corrections due to updates in SAP terminology.
	Updated spare parts due to new standard calibration method (Axis Calibration).
	- Base - Frame
	- Lower arm
	- Arm housing
	- Tubular shaft unit
	- Wrist unit
D	 Published in release R17.1. The following updates are done in this revision: Added spare part numbers for protective items for calibration bushings and holes (Axis Calibration) General updates about overpressure
E	 Published in release R17.2. The following updates are done in this revision: Updated the 3HAB number of axis 3 o-ring in section o-rings & oil plus sealing washer, type c.
	 Updated 3HAC number of multibus cable. Updated and added spare part number for brake release unit set.
F	Published in release R18.1. The following updates are done in this revision: Updated spare parts numbers upper arm.
	 Updated spare parts numbers brake release boards (was DSQC563 and BRK001).
G	 Published in release R18.2. The following updates are done in this revision: New spare part kit for mechanical stop axis 1. See <i>Spare parts, base and frame unit on page 15</i>.
Η	 Published in release 19B. The following updates are made in this revision: New spare parts for wrist and sealing added. See <i>Complete wrist 12/20 kg on page 30</i>.

Revision	Description
J	 Published in release 20A. The following updates are made in this revision: Updated spare part numbers for cable harnesses to robots with protection type Foundry Prime.
к	 Published in release 20B. The following updates are made in this revision: New spare parts added: Connector set R2.Ethernet
L	Published in release 21D. The following updates are made in this revision: • Added information for OmniCore.
м	 Published in release 22B. The following updates are made in this revision: Corrected information about the mechanical stop kit for axis 1. Corrected spare part number of axis-5 motor (other designs than type C and D).
N	 Published in release 23A. The following updates are made in this revision: Updated the spare part number of arm housing, type C (<i>Foundry</i>) for upper arm -40/2.55 and -20/2.50.
Р	 Published in release 23C. The following updates are done in this revision: Added protection type Clean Room for variant IRB 4600 - 60/2.05 and IRB 4600 - 40/2.55.
Q	 Published in release 24A. The following updates are done in this revision: Updated the chapter <i>Options on page 53</i>.

Product documentation

Categories for user documentation from ABB Robotics

The user documentation from ABB Robotics is divided into a number of categories. This listing is based on the type of information in the documents, regardless of whether the products are standard or optional.



All documents can be found via myABB Business Portal, <u>www.abb.com/myABB</u>.

Product manuals

Manipulators, controllers, DressPack, and most other hardware is delivered with a **Product manual** that generally contains:

- · Safety information.
- Installation and commissioning (descriptions of mechanical installation or electrical connections).
- Maintenance (descriptions of all required preventive maintenance procedures including intervals and expected life time of parts).
- Repair (descriptions of all recommended repair procedures including spare parts).
- Calibration.
- Troubleshooting.
- Decommissioning.
- Reference information (safety standards, unit conversions, screw joints, lists of tools).
- Spare parts list with corresponding figures (or references to separate spare parts lists).
- References to circuit diagrams.

Technical reference manuals

The technical reference manuals describe reference information for robotics products, for example lubrication, the RAPID language, and system parameters.

Application manuals

Specific applications (for example software or hardware options) are described in **Application manuals**. An application manual can describe one or several applications.

An application manual generally contains information about:

- The purpose of the application (what it does and when it is useful).
- What is included (for example cables, I/O boards, RAPID instructions, system parameters, software).
- How to install included or required hardware.
- How to use the application.

Continues on next page

• Examples of how to use the application.

Operating manuals

The operating manuals describe hands-on handling of the products. The manuals are aimed at those having first-hand operational contact with the product, that is production cell operators, programmers, and troubleshooters.

This page is intentionally left blank

1 Base cover assembly

Spare parts, base cover assembly

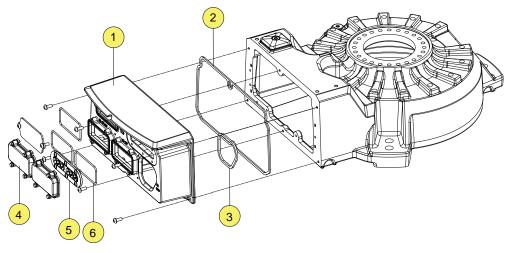
Link to Illustration, base cover assembly on page 13

Posi- tion	Base cover parts	Spare part number
1	Cover Protection type Standard	3HAC029250-002
1	Cover Protection type Foundry Prime	3HAC035053-003
2	Sealing	3HAC029188-001
3	Sealing	3HAC029187-001
4	Protection cover Protection type Standard/Foundry Prime	3HAC035537-001
5	Push-button guard	3HAC6499-1
6	Type C: O-ring (3 pcs)	3HAC038465-001
6	Other design than Type C: O-ring (3 pcs) Protection type Standard	21522012-428
6	O-ring (3 pcs) Protection type Foundry Prime	3HAC038465-001

Illustration, base cover assembly

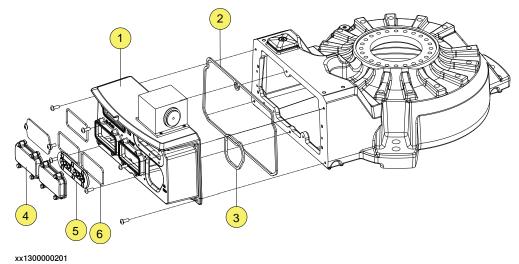
Link to Spare parts, base cover assembly on page 13

Protection type Standard



xx1300000188

Protection type Foundry Prime



2 Base and frame unit

Spare parts, base and frame unit

Type C

Link to Illustration base and frame unit on page 17

Posi- tion	Base and frame parts	Spare part number	Color
Α	Cover plate	3HAC030041-001	
в	O-ring	3HAB3772-109	
С	Base	3HAC059452-001	ABB Orange
	Base	3HAC059452-002	Graphite White
	Base Clean Room	3HAC088247-001	White
	Base Foundry Prime	3HAC059431-003	Grey
D, E, F, G	 IRB 2600/4600 Mech stop replace kit Ax1, includes: Stop pin Bracket Bracket, mech. stop axis 1 M6x16 8.8-A2F (2 pcs) (o-rings are not used with bracket D and not included) 		
н	Frame	3HAC059456-001	ABB Orange
		3HAC059456-002	Graphite White
	Frame Clean Room	3HAC088248-001	White
-	Radial sealing	3HAB3702-29	
-	Flange sealing (Loctite 574)	3HAC042581-001	
-	Cable protection (not shown in the figure)	3HAC027499-004	
-	Expansion container, set	3HAC033862-005	

Other design than Type C

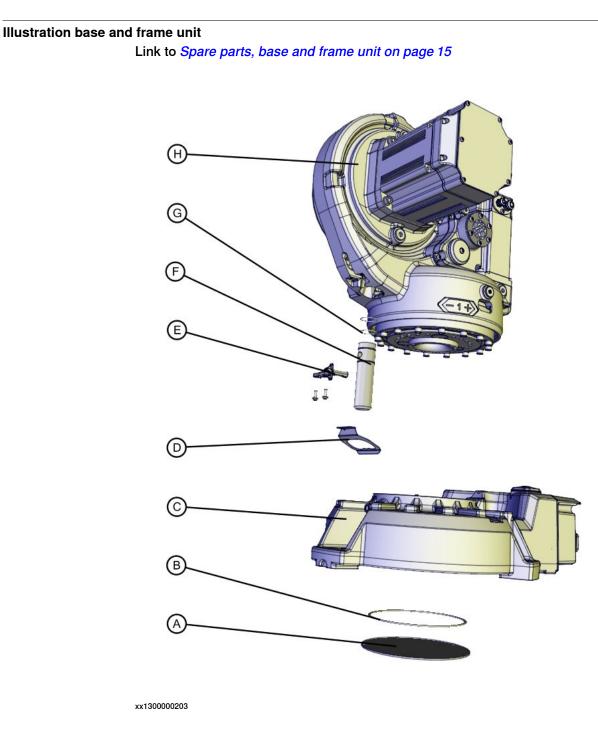
Link to Illustration base and frame unit on page 17

Pos- i- tion	Base and frame parts	Spare part number	Protection type	Color
Α	Cover plate	3HAC030041-001	Standard	
	Cover plate	3HAC030738-001	Foundry Prime	
В	O-ring (for cover plate)	3HAB3772-109		
С	Base	3HAC059431-001	Standard	ABB Orange
	Base	3HAC059431-002	Standard	Graphite White
	Base	3HAC059431-003	Foundry Prime	

2 Base and frame unit

Continued

Pos- i- tion	Base and frame parts	Spare part number	Protection type	Color
D, E, F, G	 IRB 2600/4600 Mech stop replace kit Ax1, includes: Stop pin Bracket Bracket, mech. stop axis 1 M6x16 8.8-A2F (2 pcs) (o-rings are not used with bracket D and not included) 	3HAC067653-001		
н	Frame	3HAC059453-001	Standard	ABB Orange
	Frame	3HAC059453-002	Standard	Graphite White
	Frame	3HAC059453-003	Foundry Prime	
-	Radial sealing (not shown in the figure)	3HAB3701-29	Standard	
-	Cover (not shown in the figure)	3HAC025310-002	Standard	
-	V-ring (not shown in the figure)	3HAB3732-23	Standard	
-	O-ring (not shown in the figure)	3HAB3772-35	Standard	
-	Flange sealing (Loctite 574)	3HAC042581-001		
-	Cable protection (not shown in the figure)	3HAC027499-004		



This page is intentionally left blank

3 Lower arm and frame

Spare parts list, lower arm and frame

OLink to Illustration, lower arm and frame on page 20

Type C

Posi- tion	Parts lower arm & frame	Spare part number	Color
1	Lower arm (IRB 4600-60/2.05, -45/2.05)	3HAC059459-001	ABB Orange
	Lower arm (IRB 4600-60/2.05, -45/2.05)	3HAC059459-002	Graphite White
	Lower arm (IRB 4600-40/2.55, -20/2.50)	3HAC059458-001	ABB Orange
	Lower arm (IRB 4600-40/2.55, -20/2.50)	3HAC059458-002	Graphite White
	Lower arm Clean Room (IRB 4600-60/2.05)	3HAC088250-001	White
	Lower arm Clean Room (IRB 4600-40/2.55)	3HAC088251-001	White
112	Stop pin	3HAC027588-005	
113	Bracket	3HAC027499-005	
20	O-ring	3HAB3772-104	
111	Cover	3HAC025310-002	
109	V-ring	3HAB3732-23	
110	O-ring	3HAB3772-35	
108	Damper	3HAC029243-001	
107	Damper	3HAC12320-1	
24	Lubricating oil	Type of oil and amount is de- tailed in <i>Technical reference</i> <i>manual - Lubrication in gear-</i> <i>boxes</i> .	
24	Magnetic plug	3HAC16721-1	
23	Plug IF3820 S06-EXT	3HAC045715-001	
200	See Electrical connections on page 33.		

Other design than Type C

Posi- tion	Parts lower arm & frame	Spare part number	Protection type	Color
Α	Magnetic plug	3HAC16721-1		
в	Damper	3HAC12320-1		
С	Lower arm (IRB 4600-60/2.05, -45/2.05)	3HAC059460-001	Standard	ABB Orange
	Lower arm (IRB 4600-60/2.05, -45/2.05)	3HAC059460-002	Standard	Graphite White
	Lower arm (IRB 4600-60/2.05)	3HAC059460-003	Foundry Prime	
	Lower arm (IRB 4600-40/2.55, -20/2.50)	3HAC031002-005	Standard	
D	Damper	3HAC029243-001		
-	Plug IF3820 S06-EXT	3HAC033192-001		

19

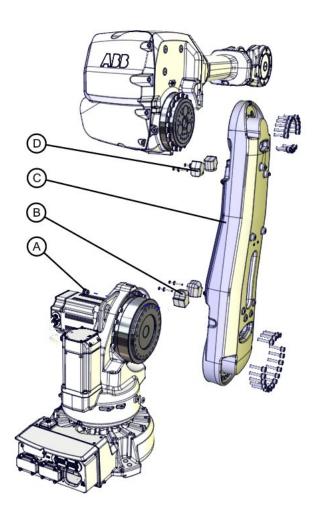
3 Lower arm and frame

Continued

Posi- tion	Parts lower arm & frame	Spare part number	Protection type	Color
-	Lubricating oil	Type of oil and amount is detailed in <i>Technical refer-</i> <i>ence manual - Lubrication</i> <i>in gearboxes</i> .		

Illustration, lower arm and frame

Link to Spare parts list, lower arm and frame on page 19



xx1300000189

4 Upper arm IRB 4600-60/2.05, -40/2.05-40/2.55, -20/2.50

Pos	Upper arm parts	Spare parts no.	Protection type	Color
1	Arm housing, type C	3HAC059461-001	Standard	ABB Orange
		3HAC059461-002	Standard	Graphite White
		3HAC088252-001	Clean Room	White
	Arm housing, other than type C	3HAC028633-004	Standard	ABB Orange
	Arm housing, type A	3HAC034549-005	Standard	ABB Orange
	Arm housing	3HAC059475-001	Foundry Prime	
2	Parallel pin, hardened (2 pcs)	3HAC3785-2		
3	Tubular shaft unit	3HAC059467-001	Standard	ABB Orange
		3HAC059467-002	Standard	Graphite White
		3HAC059470-001	Foundry Prime	
		3HAC088254-001	Clean Room	White
6	Gasket	3HAC029284-001		
7	Wrist complete	3HAC059479-001	Standard	ABB Orange
	Wrist complete	3HAC059479-002	Standard	Graphite White
	Wrist complete	3HAC059480-001	Foundry Prime	
	Wrist complete	3HAC088256-001	Clean Room	White
18	Magnetic plug	3HAC037925-001		
23	Sealing washer	3HAC029646-001		

Spare parts, upper arm -60/2.05

Link to Illustration upper arm -60/2.05, -45/2.05 on page 24

Spare parts, upper arm -45/2.05

Link to Illustration upper arm -60/2.05, -45/2.05 on page 24

Pos	Upper arm parts	Spare parts no.	Protection type	Color
1	Arm housing, type C	3HAC059461-001	Standard	ABB Orange
		3HAC059461-002	Standard	Graphite White
	Arm housing, other than type C	3HAC028633-004	Standard	ABB Orange
	Arm housing, type A	3HAC034549-005	Standard	ABB Orange
	Arm housing	3HAC059475-001	Foundry Prime	
2	Parallel pin, hardened (2 pcs)	3HAC3785-2		

Pos	Upper arm parts	Spare parts no.	Protection type	Color
3	Tubular shaft unit	3HAC059467-001	Standard	ABB Orange
		3HAC059467-002	Standard	Graphite White
		3HAC059470-001	Foundry Prime	
6	Gasket	3HAC029284-001		
7	Wrist complete	3HAC059479-001	Standard	ABB Orange
	Wrist complete	3HAC059479-002	Standard	Graphite White
	Wrist complete	3HAC059480-001	Foundry Prime	
18	Magnetic plug	3HAC037925-001		
23	Sealing washer	3HAC029646-001		

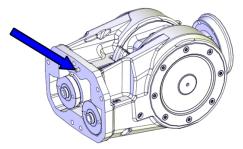
Spare parts, upper arm -40/2.55

Link to Illustration upper arm -40/2.55 on page 26

Pos	Upper arm parts	Spare parts no.	Color
1	Arm housing, type C (Foundry)	3HAC059461-001	ABB Orange
		3HAC059461-002	Graphite White
	Arm housing, type C (Clean Room)	3HAC088252-001	White
	Arm housing, other design than type C	3HAC028633-004	ABB Orange
		3HAC028633-006	Graphite White
	Arm housing, type A	3HAC034549-005	ABB Orange
2	Parallel pin, hardened (2 pcs)	3HAC3785-2	
3	Tubular shaft unit	3HAC059468-001	ABB Orange
		3HAC059468-002	Graphite White
	Tubular shaft unit (Clean Room)	3HAC088255-001	White
6	O-ring	3HAB3772-12	
7	Wrist complete (including o-ring pos 6) ⁱ	3HAC059479-001	ABB Orange
		3HAC059479-002	Graphite White
	Wrist complete (Clean Room)	3HAC088256-001	White
18	Magnetic plug	3HAC037925-001	

Pos	Upper arm parts	Spare parts no.	Color
23	Washer	3HAC029646-001	

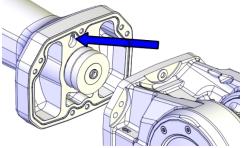
A guide pin is enclosed separately with the wrist. It is to be installed in the new wrist spare part if there is a guide pin hole available in the upper arm tube.



xx1600000689

i

The hole is available on robots introduced with Axis Calibration.



xx1600000690

If the guide pin is not installed on a robot calibrated with Axis Calibration, the calibration result will be affected negatively.

Spare parts, upper arm -20/2.50

Link to Illustration upper arm -20/2.50 on page 25

Pos	Upper arm parts	Spare parts no.	Color
1	Arm housing, type C	3HAC059461-001	ABB Orange
		3HAC059461-002	Graphite White
	Arm housing, other design than type C	3HAC028633-004	ABB Orange
	Arm housing, type A	3HAC034549-005	ABB Orange
2	Parallel pin, hardened (2 pcs)	3HAC3785-2	
3	Tubular shaft unit	3HAC059469-001	ABB Orange
		3HAC059469-002	Graphite White
6	Gasket	3HAC029284-001	
7	Wrist complete	3HAC059445-001	ABB Orange
		3HAC059445-002	Graphite White
18	Magnetic plug	3HAC037925-001	
23	Washer	3HAC029646-001	

4 Upper arm IRB 4600-60/2.05, -40/2.05-40/2.55, -20/2.50

Continued

Spare parts, cover arm housing

Link to Illustration cover arm housing on page 27

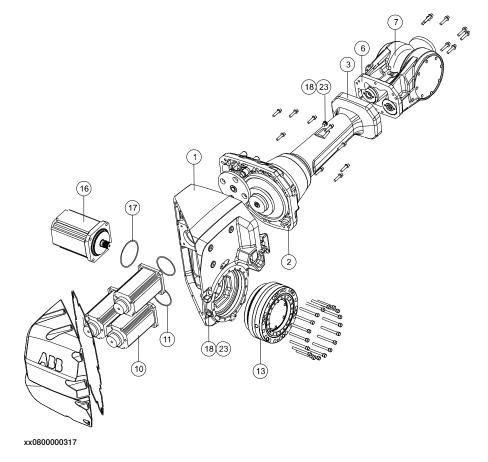
Pos	Cover arm housing parts	Spare parts no.	Protection type	Color
1	Cover, arm housing	3HAC028763-003	Standard	ABB Orange
	Cover, arm housing	3HAC028763-005	Standard	Graphite White
	Cover, arm housing	3HAC037540-003	Foundry Prime	
	Cover, arm housing	3HAC088257-001	Clean Room	White
2	Gasket	3HAC029312-001		

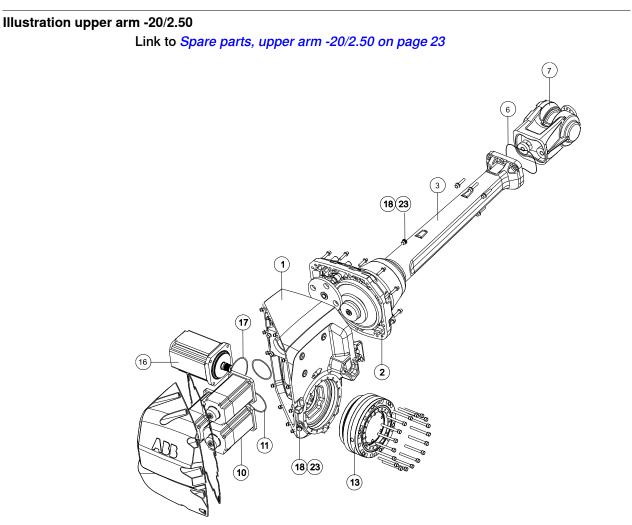
Spare parts, upper arm (gearbox oil in vessel)

Type and amount of oil is detailed in a separate manual, *Technical reference manual - Lubrication in gearboxes*.

Illustration upper arm -60/2.05, -45/2.05

Link to Spare parts, upper arm -60/2.05 on page 21

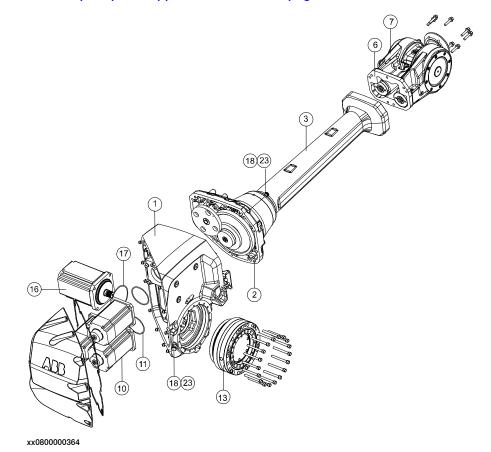




xx0800000358

Illustration upper arm -40/2.55

Link to Spare parts, upper arm -40/2.55 on page 22





This page is intentionally left blank

5 Wrist unit (60 kg/45 kg/20 kg)

Introduction

The spare parts in this section covers wrists 20 kg and 45/60 kg.

Spare parts wrist 40/60 kg

Link to Illustration wrist unit, 60 kg on page 31

Pos	Wrist parts	Spare parts number	Color
1	Wrist, complete	3HAC059479-001	ABB Orange
		3HAC059479-002	Graphite White
	Wrist, complete, Clean Room	3HAC088256-001	White
	Pos. 2-7 are included in "Wrist complete"		
2	Gasket	3HAC029284-001	
4	Magnetic plug	3HAC037925-001	
5	Washer	3HAC029646-001	
6	VK-Cover	3HAA2166-21	
7	Damper axis 5	3HAC029256-001	

Spare parts wrist 45 kg

Link to Illustration wrist unit, 60 kg on page 31

Pos	Wrist parts	Spare parts number	Color
1	Wrist, complete	3HAC059479-001	ABB Orange
		3HAC059479-002	Graphite White
	Pos. 2-7 are included in "Wrist complete"		
2	Gasket	3HAC029284-001	
4	Magnetic plug	3HAC037925-001	
5	Washer	3HAC029646-001	
6	VK-Cover	3HAA2166-21	
7	Damper axis 5	3HAC029256-001	

Complete wrist 60 kg Foundry Plus

Pos	Wrist	Spare part no.	Color
1	Wrist, complete	3HAC059479-001	ABB Orange
1	Wrist, complete	3HAC059479-002	Graphite White

5 Wrist unit (60 kg/45 kg/20 kg)

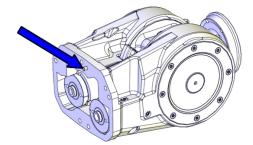
i

Continued

Complete wrist 12/20 kg

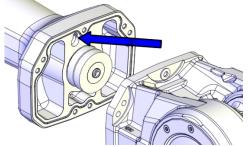
Pos	Wrist parts	Spare parts number	Color
1	Wrist complete ⁱ	3HAC059445-001	ABB Orange
		3HAC059445-002	Graphite White
	Wrist complete ⁱⁱ	3HAC064583-002	Graphite White
		3HAC064583-003	ABB Orange
2	Sealing	3HAC064137-001	To be used with 3HAC064583- 002 or 3HAC064583-003

A guide pin is enclosed separately with the wrist. It is to be installed in the new wrist spare part if there is a guide pin hole available in the upper arm tube.



xx1600000689

The hole is available on robots introduced with Axis Calibration.



xx1600000690

If the guide pin is not installed on a robot calibrated with Axis Calibration, the calibration result will be affected negatively.

ii To be used with sealing (pos.2)

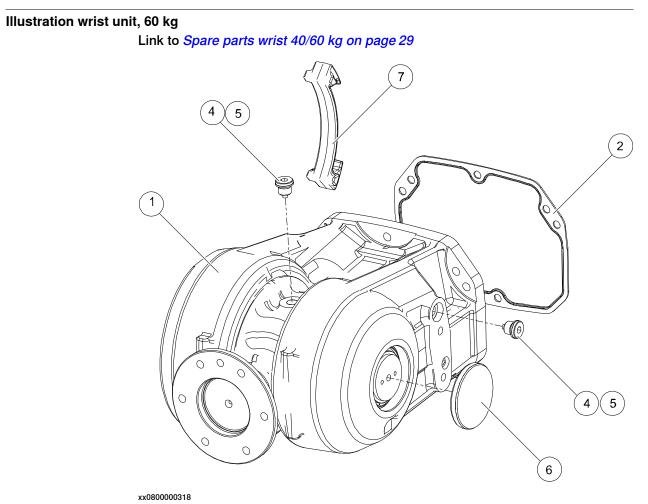
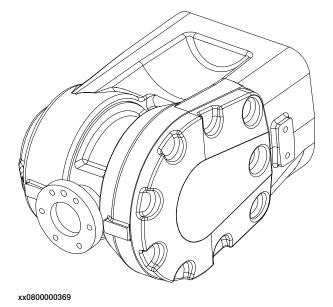


Illustration wrist 12/20 kg

Wrist 12/20 kg is used on variant IRB 4600-20/2.50.

Link to Complete wrist 12/20 kg on page 30



Product manual, spare parts - IRB 4600 3HAC049108-001 Revision: Q This page is intentionally left blank

6 Electrical connections

Spare parts list, electrical connections

Cable harness for protection type Standard

Spare part	Spare part number	Туре С	Other design than Type C
Manipulator harness, axes 1-6, basic	3HAC029420-001		X
Cable harness, basic	3HAC043964-001	x	
Manipulator harness, axes 1-6 customer	3HAC029000-001		X
Cable harness, cus- tomer connections	3HAC043963-001	X	
Cable harness, multi- bus	3HAC029864-001		X
Cable harness, multi- bus	3HAC062246-001	X	
Cable harness, profibus	3HAC037798-001		x
Cable harness, profibus	3HAC043965-001	X	

Cable harness for protection type Foundry Prime

Spare part	Spare part number
Cable harness, basic	3HAC074171-001
Cable harness, customer connections	3HAC074170-001
Cable harness, multibus	3HAC074172-001
Cable harness, profibus	3HAC074173-001

Cable harness for protection type Clean Room

Spare part	Spare part number
Cable harness, basic	3HAC088266-001
Cable harness, customer connections	3HAC088265-001
Cable harness, multibus	3HAC088267-001

Other parts



Robots with protection type Foundry Prime have only complete motor units as spare parts, see *Motors on page 43*.

Item	Spare part	Color	Spare part number
A	Connection box FS130	ABB Orange	3HAC054659-005
			Includes o-ring 3HAC054692-001
	Connection box FS130	Graphite White	3HAC054659-004
			Includes o-ring 3HAC054692-001
	Connection box FS130,	White	3HAC088628-001
	Clean Room		Includes o-ring 3HAC054692-001
в	O-ring (2 pcs) ⁱ		3HAC3772-110
	O-ring (2 pcs) ⁱ		3HAC054692-001
С	Cover box FS130	ABB Orange	3HAC029302-002
	Cover box FS130	Graphite White	3HAC029302-006
	Cover box FS130, Clean Room	White	3HAC088258-001
D	Connection box FS180	ABB Orange	3HAC054660-005
			Includes o-ring 3HAC054692-002
	Connection box FS180	Graphite White	3HAC054660-004
			Includes o-ring 3HAC054692-002
	Connection box FS180,	White	3HAC088629-001
	Clean Room		Includes o-ring 3HAC054692-002
E	O-ring (2 pcs) ⁱ		3HAC3772-111
	O-ring (2 pcs) ⁱ		3HAC054692-002
F	Cover box FS180	ABB Orange	3HAC029303-002
	Cover box FS180	Graphite White	3HAC029303-006
	Cover box FS180, Clean Room	White	3HAC088259-001
G	Brake release unit set DSQC1050		3HAC065020-001 ⁱⁱ
	Brake release unit set DSQC1052		3HAC065021-001 ⁱⁱⁱ
Η	Battery pack (2-pole bat- tery contact) Lithium		3HAC16831-1
	Battery unit (3-pole bat-		3HAC044075-001
	tery contact) Lithium		Can only be used with SMB board 3HAC044168- 001.
J	Serial measurement board, RMU 101		3HAC044168-001

ltem	Spare part	Color	Spare part number
-	Serial measurement unit		3HAC046277-001 Contains serial measure- ment board 3HAC044168-001 and battery unit 3HAC044075- 001.
-	Signal cable SMB		3HAC4050-1
-	SMB replacement set		3HAC046686-001

ⁱ The cross-section profile is either circular or hexagon. If only ordering the o-ring, order the same profile that is currently installed in the connection box.

ii Includes brake release board and harness.

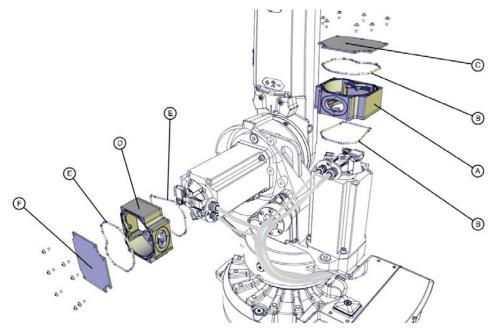
ⁱⁱⁱ Valid for robot variant IRB 4600-20/2.55 of Type D and later. For Type C and earlier, choose brake release unit set 3HAC065020-001. See *Motors on page 43*. Includes brake release board and harness.

Cable harness bracket for protection type Clean Room

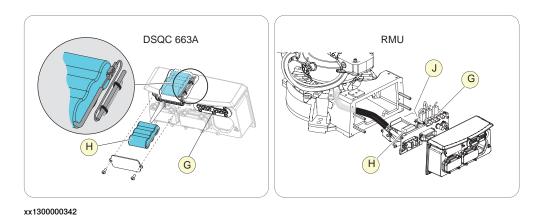
Item	Spare part	Color	Spare part number
к	Plug	White	3HAC087194-001
L	Plug	White	3HAC087193-001
М	Middle bracket	White	3HAC087341-001

Illustration electrical connections

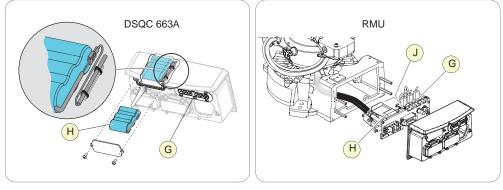
Protection type Standard



xx1300000258

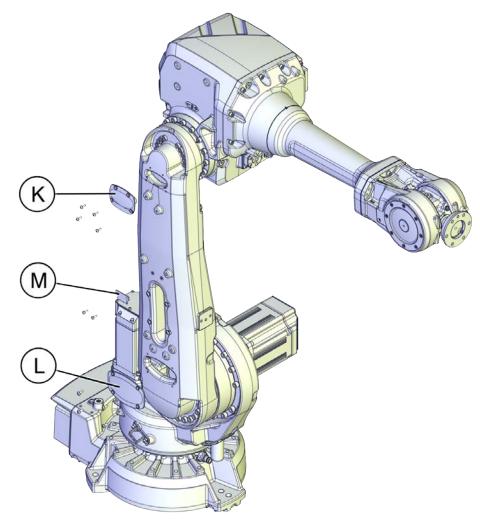


Protection type Foundry Prime



xx1300000342

Protection type Clean Room



7 Gearboxes

Delivery of spare part gearboxes

Spare part gearboxes are delivered with o-ring.

Gearboxes, type C

Pos	Axis	Spare part number	Color	60/2.05	45/2.05	40/2.55	20/2.55
A	Axis 1 RV-155C-127.97	3HAC043090-003		X	x	x	x
	Axis 1 RV-155C-127.97 Clean Room	3HAC088261-001	White	x		x	
в	Axis 2 RV-320E3 i= 171	3HAC044361-001		X	х	х	х
	Axis 2 RV-320E3 i= 171	3HAC044361-002	Graphite White	X	x	x	x
	Axis 2 RV-320E3 i= 171	3HAC044361-003	ABB Orange	X	X	X	X
	Axis 2 RV-320E3 i= 171 Clean Room	3HAC088260-001	White	X		x	
С	Axis 3 RV-125N-145.61	3HAC043134-003		x	x	X	X
	Axis 3 RV-125N-145.61 Clean Room	3HAC088262-001	White	x		x	

Gearboxes, other design than type C

Pos	Axis	Spare part number	Color	60/2.05	45/2.05	40/2.55	20/2.55
A	Axis 1 TS245RHS i= 125	3HAC028837-004	ABB Orange	x	x	x	x
	Axis 1 TS245RHS i= 125	3HAC028837-009	Graphite White	x	x	x	х
	Axis 1 TS245RHS i=125, Foundry Prime	3HAC028837-008	Grey	X	x	x	x
В	Axis 2 RV-320E3 i= 171	3HAC031958-002	ABB Orange	X	х	х	x
	Axis 2 RV-320E3 i=171 Foundry Prime	3HAC031958-010	Grey	X	x	x	x
	Axis 2 RV-320E3 i=171	3HAC031958-011	Graphite White	x	x	x	x

7 Gearboxes

Continued

Pos	Axis	Spare part number	Color	60/2.05	45/2.05	40/2.55	20/2.55
C	Axis 3, type A TS225R i=142.0588	3HAC034535-003		х	х	x	х
	Axis 3, type B TS225R i= 137	3HAC039109-002	ABB Orange	х	x	х	х
	Axis 3, type B TS225R i= 137	3HAC039109-004	Graphite White	X	X	X	X
	Axis 3 TS225R i=137 Foundry Prime	3HAC039473-003	Grey	х	х	х	х

O-rings & oil plug sealing washer, type C

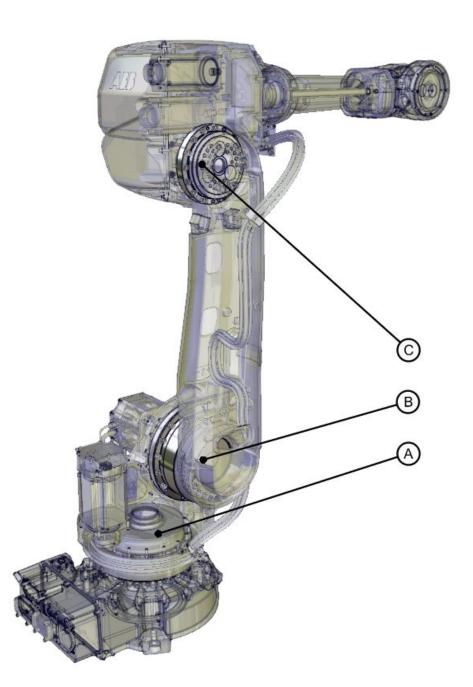
Pos	Gearbox	Spare parts no.	Туре С	Other design than Type C
-	Axis-1, o-ring	3HAB3772-149	х	
-	Axis-1, o-ring	3HAB3772-128		Х
-	Axis-1, oil plug gasket	3HAC029646-001		Х
-	Axis-2, o-ring	3HAB3772-120	X	Х
-	Axis-2, oil plug gasket	3HAC029646-001		Х
-	Axis-3, o-ring	3HAB3772-106	x	X

O-rings & oil plug sealing washer, other design than type C

Pos	Gearbox	Spare parts no.
-	Axis-1, o-ring	3HAB3772-128
-	Axis-1, oil plug sealing washer	3HAC029646-001
-	Axis-2, o-ring	3HAB3772-120
-	Axis-2, oil plug sealing washer	3HAC029646-001
-	Axis-3, o-ring	3HAB3772-129

41

Location of gearboxes



8 Motors

Delivery of spare part motors

Spare part motors are delivered with pinion and o-ring.

Motors, type C and D



Motors on axes 4, 5 and 6 can be ordered both as Type C and Type D. Make sure to order the correct one.



Motors of Type D are not applicable to Foundry Prime! Therefore Type D can not be used on Foundry Prime robots.



WARNING

Motors of Type D are not compatible with other types and can only be replaced by motors of the same type. Do not mix motors of different types on the robot!

Pos	Axis	Spare part number	Color	60/2.05	45/2.05	40/2.55	20/2.55
A	Axis 1	3HAC043166-004	ABB Orange	X	X	x	x
	Туре С	3HAC043166-005	Graphite White	Х	X	х	x
		3HAC035061-003	Grey Foundry Prime	х	x	х	x
		3HAC088263-001	White Clean Room	x		X	
в	Axis 2	3HAC029032-004	ABB Orange	Х	х	х	x
	Туре С	3HAC029032-009	Graphite White	х	х	х	x
		3HAC035062-003	Grey Foundry Prime	х	х	х	x
		3HAC088264-001	White Clean Room	x		x	
С	Axis 3 Type C	3HAC043569-004	-	x	X	X	X
D	Axis 4	3HAC029034-004	-	X	x	x	
	Туре С	3HAC030211-004	-				X
D	Axis 4 Type D	3HAC047577-002	-				X
Е	Axis 5	3HAC029034-004	-	Х	x	x	
	Туре С	3HAC030211-004	-				x
E	Axis 5 Type D	3HAC047577-002					X

43

8 Motors

Continued

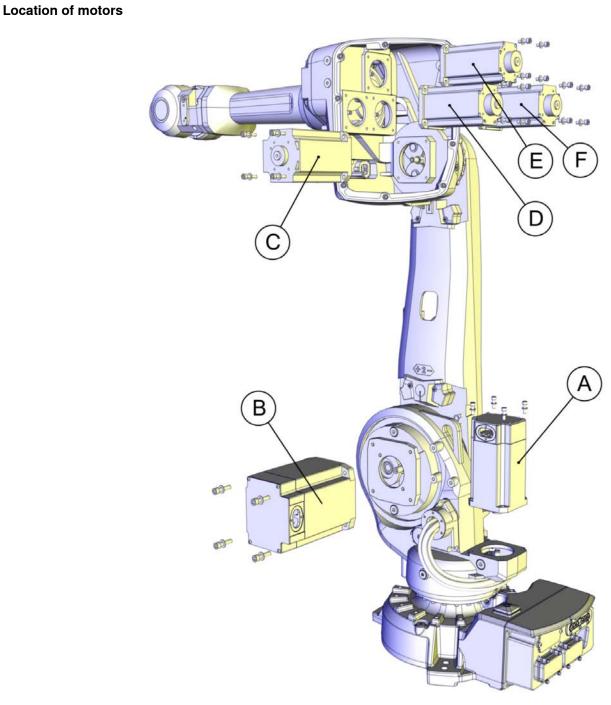
Pos	Axis	Spare part number	Color	60/2.05	45/2.05	40/2.55	20/2.55
F	Axis 6	3HAC029034-004		x	x	x	
	Туре С	3HAC030211-004					x
F	Axis 6 Type D	3HAC047577-002					X

Motors, other design than type C and D

Pos	Axis	Spare part number	Color	60/2.05	45/2.05	40/2.55	20/2.55
Α	Axis 1	3HAC029031-004	ABB Orange	x	x	х	х
		3HAC029031-009	Graphite White	X	x	х	х
в	Axis 2	3HAC029032-004	ABB Orange	X	х	х	х
		3HAC029032-009	Graphite White	X	x	х	х
С	Axis 3	3HAC031184-003		X	x	х	х
	Axis 3 Type A	3HAC034647-003		X	X	X	X
D	Axis 4	3HAC029034-004	ABB Orange	x	x	х	
		3HAC030211-004					х
Е	Axis 5	3HAC029034-004	ABB Orange	X	x	x	
		3HAC029034-006	Graphite White	X	x	x	
		3HAC030211-004					x
F	Axis 6	3HAC029034-004	ABB Orange	X	x	x	
		3HAC029034-006	Graphite White	x	X	x	
		3HAC030211-004					х

O-rings

Pos	Motor	Spare parts no.
-	Axis 1	3HAB3772-107
-	Axis 2	3HAB3772-107
-	Axis 3	3HAB3772-107
-	Axis 4	3HAB3772-102
-	Axis 5	3HAB3772-102
-	Axis 6	3HAB3772-102



9 Calibration items

Calibration items

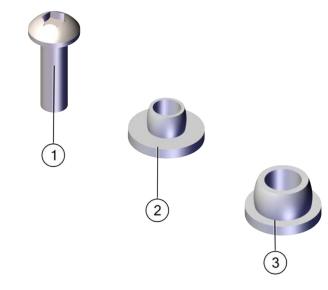
Spare part number	Description	Note
3HAC059487-001 (protection type Standard)	Protection cover and plug set	Contains replacement calibration pin covers and protective plugs for the bushing.
3HAC060730-001 (protection type Foundry Prime)		
Protective plug on turning disc	3HAC057511-001	Only on IRB 4600 - 20/2.50. Replace if damaged or missing.

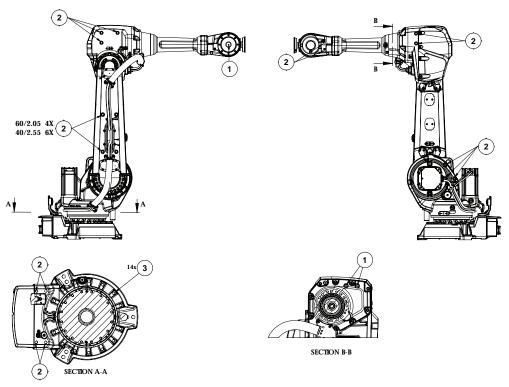
10 Protection plugs

Protection plugs for protection type Clean Room

ltem	Spare part	Spare part number
1	Protection plug	9ADA619-53
2	Protection plug	3HAC4836-15
3	Protection plug	3HAC4836-12

Illustration





11 Labels

Location of labels

For position and other details about the labels see section *Inspecting information labels* in *Product manual - IRB 4600*.

Label set

Pos	Lower arm parts	Spare parts no.
-	Warning sign (Symbol of Flash) 4 pcs	3HAC1589-1
-	Warning! (Risk of tipping) 1 pc	3HAC9191-1
-	Instruction plate (Warning! Brake release) 1 pc	3HAC8225-1
-	Instruction plate (Lifting instruction) 1 pc	3HAC029362-001
-	Instruction plate (Warning! High temperature) 2 pcs	29454489-16
-	Label (Max. Air pressure) 1 pc	3HAC023271-001
-	Designation sign 1 pc	3HAB8431-1
-	Label-Suspended robot 1 pc	3HAC034755-001
-	AbsAcc information sign 1 pc	3HAC14257-1
-	ABB logotype (dimension 75x30 mm) 1 pc	3HAC5127-1
-	ABB logotype (dimension 112x44 mm) 3 pcs	3HAC17765-1
-	ABB logotype (dimension 150x60 mm)	3HAC5089-1
-	Foundry Plus logotype	3HAC7835-1
-	Oil label (Kyodo Yushi TMO 150) 1 pc	3HAC032726-001
-	Oil label (Optimol Optigear BM 100) 1 pc	3HAC034752-001

12 Options

Spare parts options

Spare parts	Spare parts no.
Safety lamp Protection type Standard	3HAC050417-001
Cooling fan axis 1, set Protection type Standard	3HAC033857-002
Protection type Standard	3HAC033857-003
Protection type Standard	3HAC033857-002
Cooling fan axis 2, set Protection type Standard	3HAC033859-002
Expansion container with cover (set) (Suspended position)	3HAC033862-005
CP/CS Proc1, base	3HAC16667-1
Mechanical stop kit axis 1, adjust (Working range limit, axis 1) (other than Type C and Type D)	3HAC033134-001
Mechanical stop kit axis 1, adjust (Working range limit, axis 1) (Type C and Type D)	3HAC043603-001
Connector set on base	3HAC033181-001
Connector set R2.CP/R2.CS	3HAC025396-001
Connector set R2.Ethernet	3HAC070439-001
Additional mechanical stop set, axis 1	3HAC033134-001

13 Rebuilding parts

Tubular shaft unit

The table shows which tubular shaft unit can be used on which variant.

Variant	Tubular shaft unit 3HAC059467-001	Tubular shaft unit 3HAC059468- 001/ 3HAC059468-002	Tubular shaft unit 3HAC059469-001	Tubular shaft unit, Clean Room 3HAC088254-001
IRB 4600- 60/2.05	x			x
IRB 4600- 45/2.05	X			
IRB 4600- 40/2.55		x		X
IRB 4600- 20/2.50			x	

Lower arm

Type C

The table shows which lower arm can be used on which variant.

Variant	Lower arm 3HAC059459- 001/3HAC059459- 002	Lower arm 3HAC059458- 001/3HAC059458- 002	Lower arm Clean Room 3HAC088250-001	Lower arm Clean Room 3HAC088251-001
IRB 4600- 60/2.05	x		x	
IRB 4600- 45/2.05	x			
IRB 4600- 40/2.55		x		x
IRB 4600- 20/2.50		x		

Other design than Type C

The table shows which lower arm can be used on which variant.

Variant	Lower arm 3HAC059460- 001/3HAC059460-002	Lower arm 3HAC031002-005
IRB 4600-60/2.05	X	
IRB 4600-45/2.05	X	
IRB 4600-40/2.55		X
IRB 4600-20/2.50		X

13 Rebuilding parts

Continued

Wrist unit

The table shows which wrist unit can be used on which variant.

Variant	Wrist unit 3HAC059479-002	Wrist unit 3HAC059445- 001/3HAC059445-002	Wrist unit, Clean Room 3HAC088256-001
IRB 4600-60/2.05	X		x
IRB 4600-45/2.05	x		
IRB 4600-40/2.55	X		x
IRB 4600-20/2.50		x	

Motors, wrist unit

The table shows which motor unit can be used on which wrist variant when converting to or from a IRB 4600-20/2.5.

Variant	Motor unit 3HAC029034- 004/3HAC029034-006	Motor unit 3HAC030211-001
IRB 4600-60/2.05	X	
IRB 4600-45/2.05	X	
IRB 4600-40/2.55	X	
IRB 4600-20/2.50		X



ABB AB Robotics & Discrete Automation S-721 68 VÄSTERÅS, Sweden Telephone +46 10-732 50 00

ABB AS

Robotics & Discrete Automation Nordlysvegen 7, N-4340 BRYNE, Norway Box 265, N-4349 BRYNE, Norway Telephone: +47 22 87 2000

ABB Engineering (Shanghai) Ltd.

Robotics & Discrete Automation No. 4528 Kangxin Highway PuDong New District SHANGHAI 201319, China Telephone: +86 21 6105 6666

ABB Inc.

Robotics & Discrete Automation 1250 Brown Road Auburn Hills, MI 48326 USA Telephone: +1 248 391 9000

abb.com/robotics